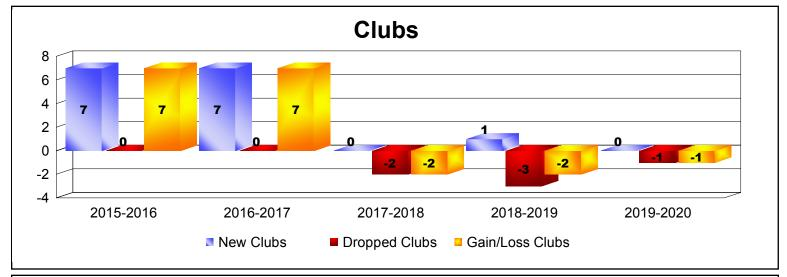
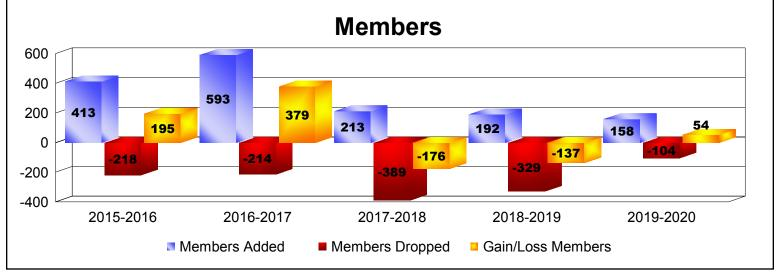
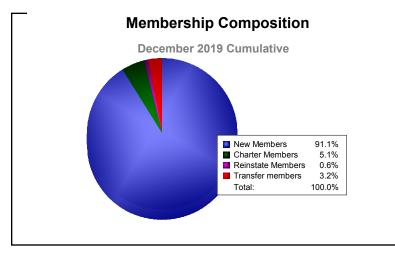
District 4 C4

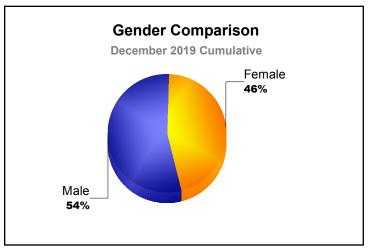
As of December 2019 Cumulative

Year	New Clubs	Dropped Clubs	Gain/ Loss Clubs	New Members	Charter Members	Reinstate Members	Transfer Members	Total Member Added	Total Members Dropped	Gain/ Loss Members
2015-2016	7	0	7	217	186	5	5	413	-218	195
2016-2017	7	0	7	224	360	3	6	593	-214	379
2017-2018	0	-2	-2	194	10	5	4	213	-389	-176
2018-2019	1	-3	-2	147	37	6	2	192	-329	-137
2019-2020	0	-1	-1	144	8	1	5	158	-104	54
Average	3	-1	2	185	120	4	4	314	-251	63









MBR0065 Page 1 of 1 1/6/2020 4:31:17AM